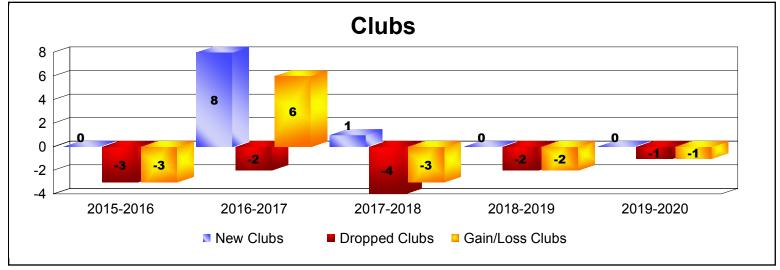
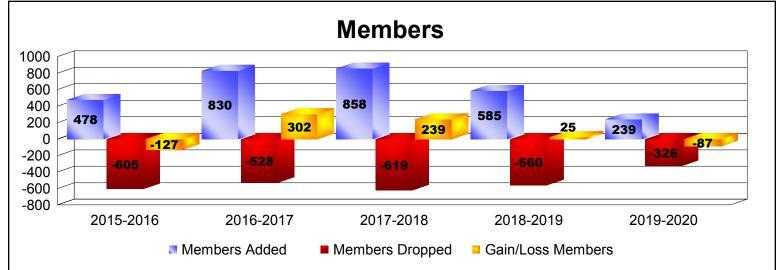
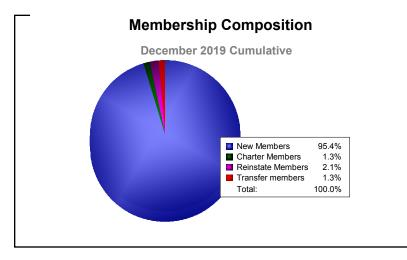
District 354 E

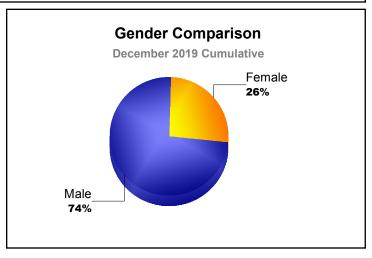
As of December 2019 Cumulative

Year	New Clubs	Dropped Clubs	Gain/ Loss Clubs	New Members	Charter Members	Reinstate Members	Transfer Members	Total Member Added	Total Members Dropped	Gain/ Loss Members
2015-2016	0	-3	-3	445	0	31	2	478	-605	-127
2016-2017	8	-2	6	519	295	13	3	830	-528	302
2017-2018	1	-4	-3	785	35	13	25	858	-619	239
2018-2019	0	-2	-2	556	2	20	7	585	-560	25
2019-2020	0	-1	-1	228	3	5	3	239	-326	-87
Average	2	-2	-1	507	67	16	8	598	-528	70









MBR0065 Page 1 of 1 1/6/2020 4:33:33AM